

682 x 682 x 652mm deep dispenser sump and corbel to fit Gasboy TW1 dispenser
models. Includes dispenser support rails, 1 shear valve rail and all fixings.F

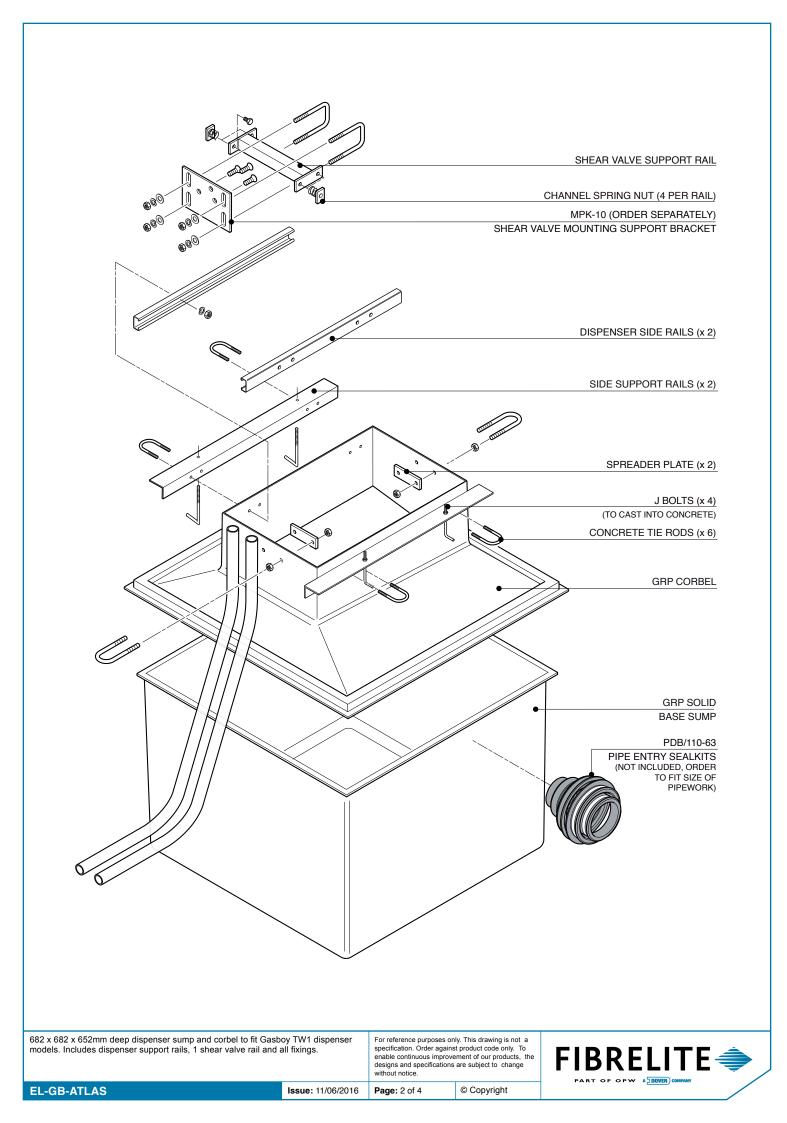
For reference purposes only. This drawing is not a specification. Order against product code only. To enable continuous improvement of our products, the designs and specifications are subject to change without notice.

FIBRELITE

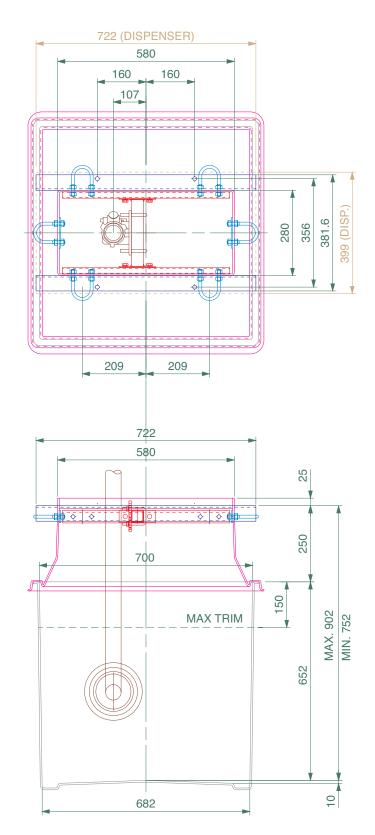
PART OF OPW ADDER



Issue: 11/06/2016 Page: 1 of 4 © Copyright



Off-centre (107mm) Product Inlet Models - Single Grade

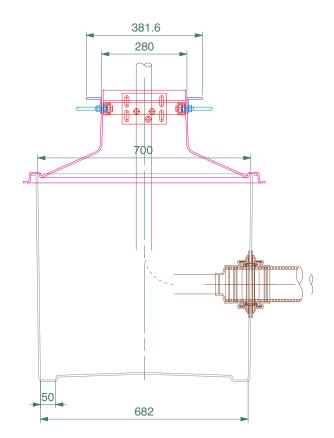


TW1 Dispenser - SF and HF **Dispenser Models** 8752KXTW1 9152KXTW1 8753KXTW1 9153KXTW1 885

71331001991
9852KXTW1
9853KXTW1

TW1 Self-contained Pump - SF and HF

Dispenser Models 8752KTW1 8852KTW1 9152KTW1 9852KTW1



582 x 682 x 652mm deep dispenser sump and corbel to fit Gasboy 1W1 dispenser
nodels. Includes dispenser support rails, 1 shear valve rail and all fixings.

For reference purposes only. This drawing is not a specification. Order against product code only. To enable continuous improvement of our products, the designs and specifications are subject to change without notice.

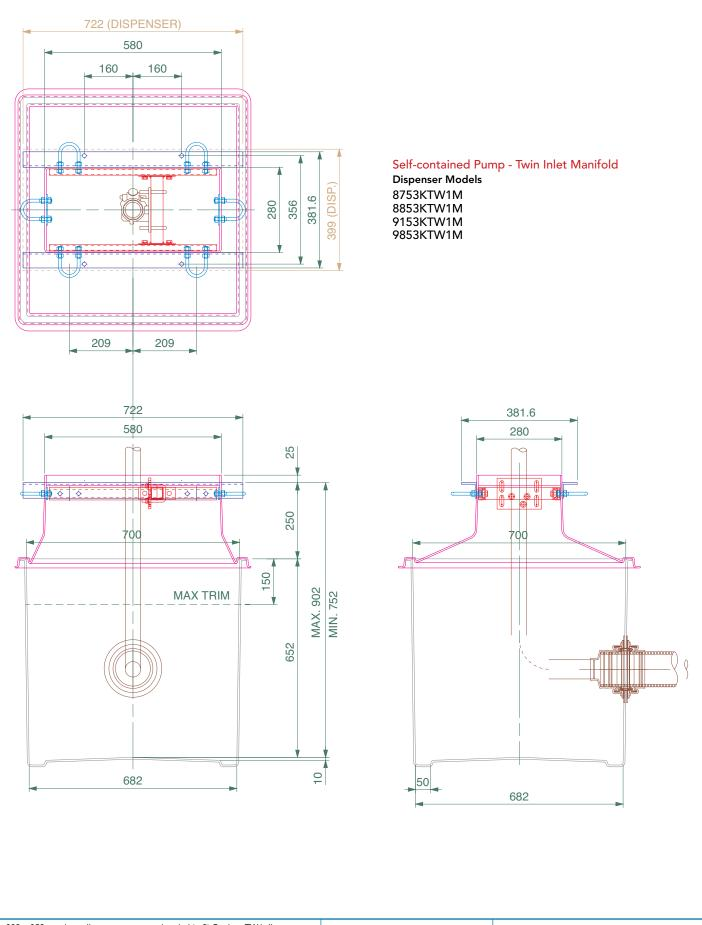
© Copyright

Page: 3 of 4

Issue: 11/06/2016



Central Product Inlet Models



 $682 \ x \ 682 \ x \ 652 \ m \ deep$ dispenser sump and corbel to fit Gasboy TW1 dispenser models. Includes dispenser support rails, 1 shear valve rail and all fixings.

For reference purposes only. This drawing is not a specification. Order against product code only. To enable continuous improvement of our products, the designs and specifications are subject to change without notice.

FIBRELITE 🔿

PART OF OPW A DOVER

