

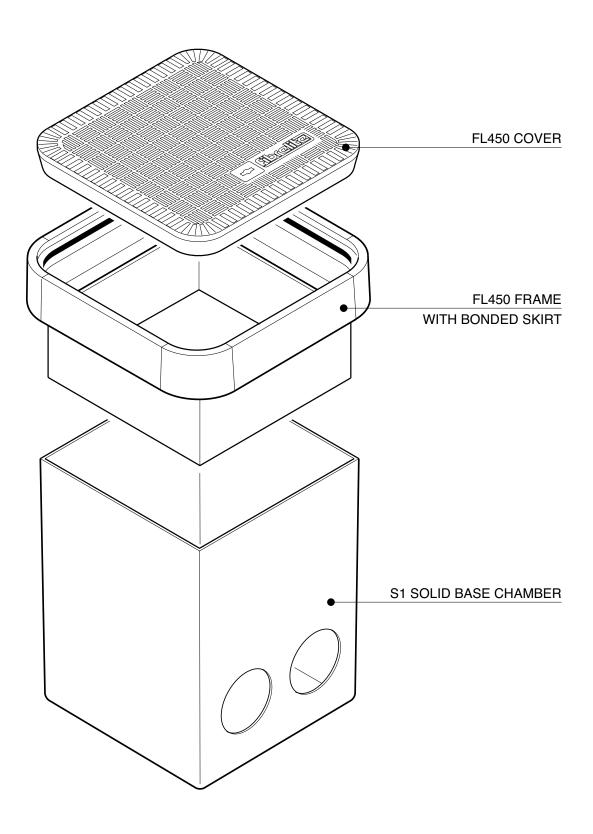
Electrical Drawpit 17 23/32" square x 23 5/8" GRP base chamber with a 8 1/4" deep skirt and square 17 23/32" at sealed cover.

For reference purposes only. This drawing is not a specification. Order against product code only. To enable continuous improvement of our products, the designs and specifications are subject to change without notice.

© Copyright



USS1-3450-SKIRT Issue: 11/06/2016 Page: 1 of 4



Electrical Drawpit 17 23/32" square x 23 5/8" GRP base chamber with a 8 1/4" deep skirt and square 17 23/32" at sealed cover.

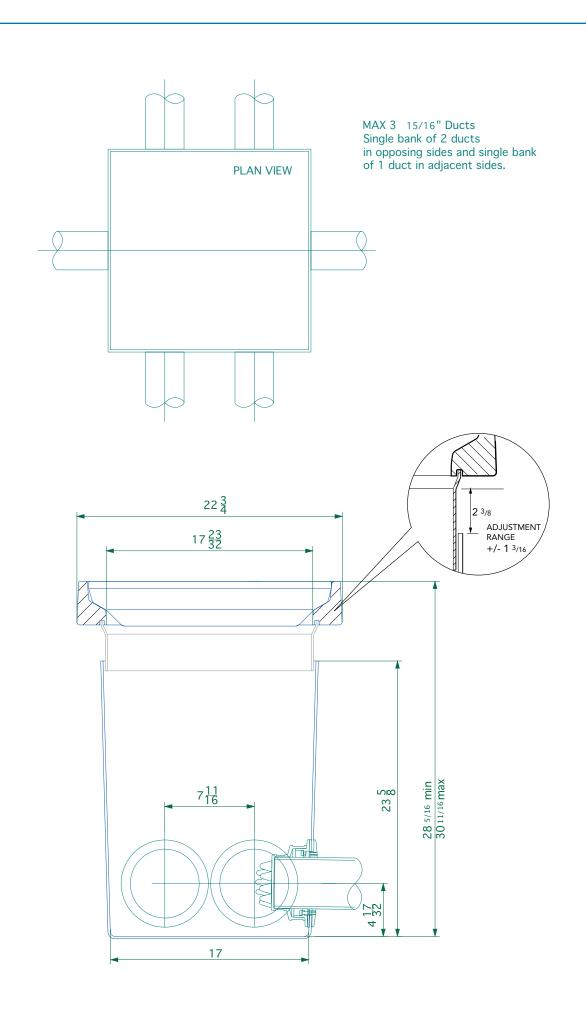
For reference purposes only. This drawing is not a specification. Order against product code only. To enable continuous improvement of our products, the designs and specifications are subject to change without notice.



USS1-3450-SKIRT Issue: 11/06/2016

Page: 2 of 4

© Copyright



Electrical Drawpit 17 23/32" square x 23 5/8" GRP base chamber with a 8 1/4" deep skirt and square 17 23/32" at sealed cover.

For reference purposes only. This drawing is not a specification. Order against product code only. To enable continuous improvement of our products, the designs and specifications are subject to change without notice.



USS1-3450-SKIRT Issue: 11/06/2016

Page: 3 of 4

© Copyright

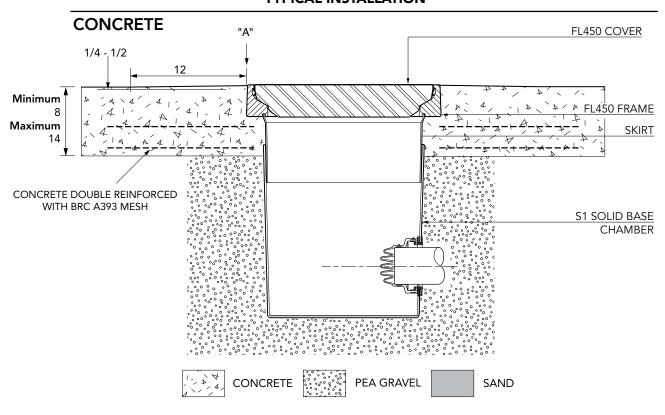


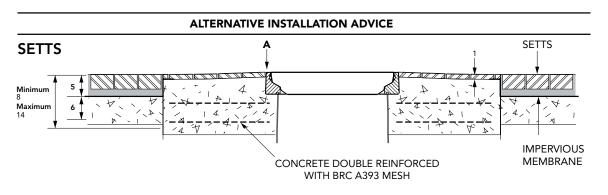
VERY IMPORTANT

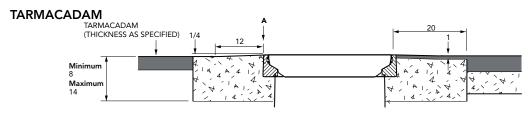
OUTER EDGE "A" OF FRAME SET 1/4 - 1/2" ABOVE GENERAL FORECOURT AREA WITH CONCRETE RAMPED AWAY OVER 12"



TYPICAL INSTALLATION







Electrical Drawpit 17 23/32" square x 23 5/8" GRP base chamber with a 8 1/4" deep skirt and square 17 23/32" at sealed cover.

For reference purposes only. This drawing is not a specification. Order against product code only. To enable continuous improvement of our products, the designs and specifications are subject to change without notice.

© Copyright

