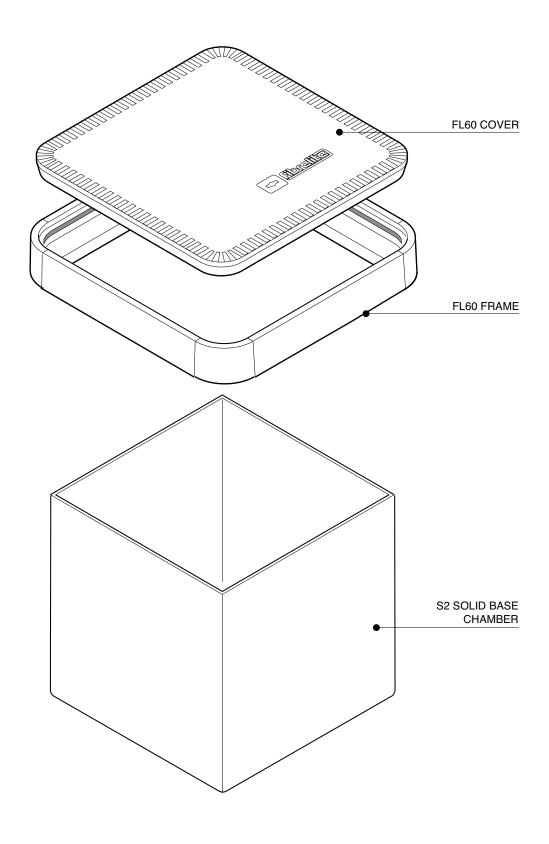


24" square x 24" deep solid base chamber with a square 24" flat sealed cover.

For reference purposes only. This drawing is not a specification. Order against product code only. To enable continuous improvement of our products, the designs and specifications are subject to change without notice.

FIBRELITE SPART OF OPEN AS DOVER COMPANY

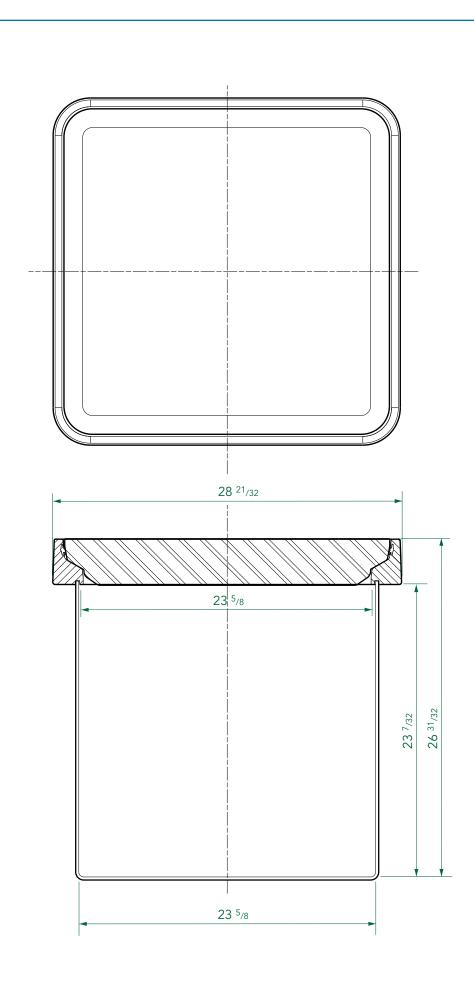


24" square x 24" deep solid base chamber with a square 24" flat sealed cover.

For reference purposes only. This drawing is not a specification. Order against product code only. To enable continuous improvement of our products, the designs and specifications are subject to change without notice.

FIBRELITE

 S2-160
 Issue: 11/06/2016
 Page: 2 of 4
 © Copyright



24" square x 24" deep solid base chamber with a square 24" flat sealed cover.

For reference purposes only. This drawing is not a specification. Order against product code only. To enable continuous improvement of our products, the designs and specifications are subject to change without notice.

FIBRELITE

S2-160 Issue: 11/06/2016 Page: 3 of 4 © Copyright



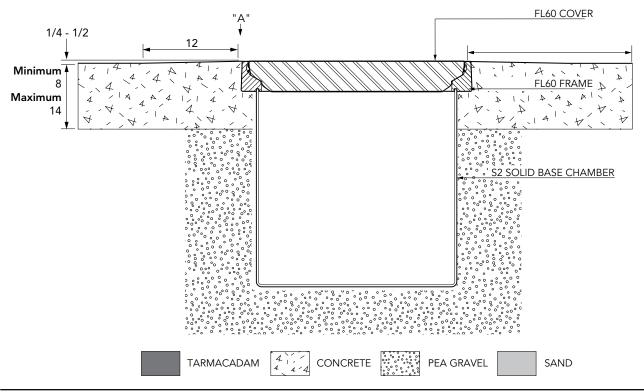
VERY IMPORTANT

OUTER EDGE "A" OF FRAME SET 1/4 - 1/2" ABOVE GENERAL FORECOURT AREA WITH CONCRETE RAMPED AWAY OVER 12"



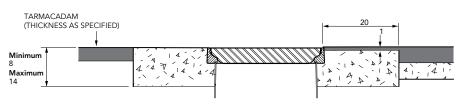
TYPICAL INSTALLATION

CONCRETE

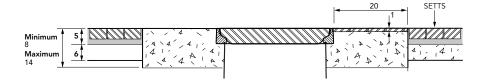


ALTERNATIVE INSTALLATION ADVICE

TARMACADAM



SETTS



24" square x 24" deep solid base chamber with a square 24" flat sealed cover.

For reference purposes only. This drawing is not a specification. Order against product code only. To enable continuous improvement of our products, the designs and specifications are subject to change without notice.

FIBRELITE