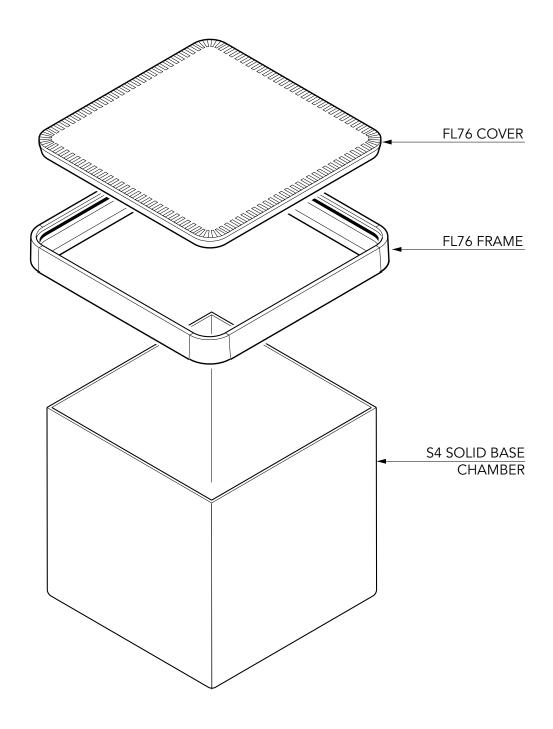


30" square x 30" deep solid base chamber with a square 30" flat sealed cover.

For reference purposes only. This drawing is not a specification. Order against product code only. To enable continuous improvement of our products, the designs and specifications are subject to change without notice.

FIBRELITE SPART OF OPEN A SOURCE COMPANY

S4-176 Issue: 11/06/2016 **Page:** 1 of 4 © Copyright



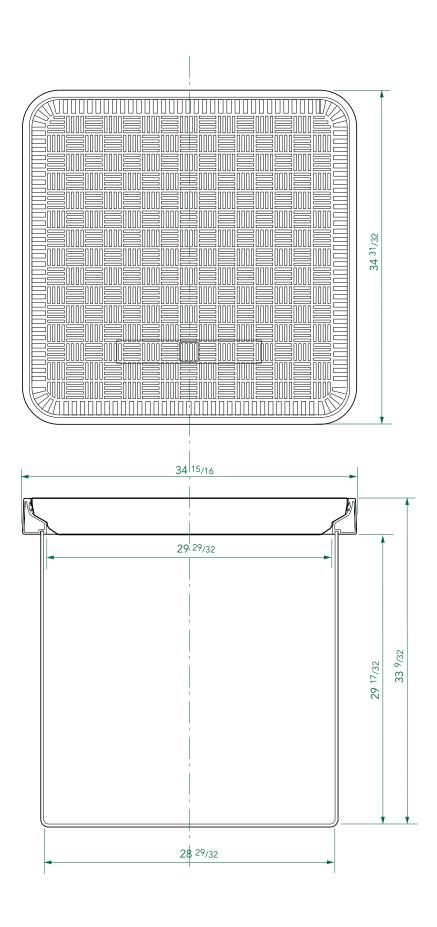
30" square x 30" deep solid base chamber with a square 30" flat sealed cover.

For reference purposes only. This drawing is not a specification. Order against product code only. To enable continuous improvement of our products, the designs and specifications are subject to change without notice.

FIBRELITE

Page: 2 of 4 S4-176 Issue: 11/06/2016

© Copyright



30" square x 30" deep solid base chamber with a square 30" flat sealed cover.

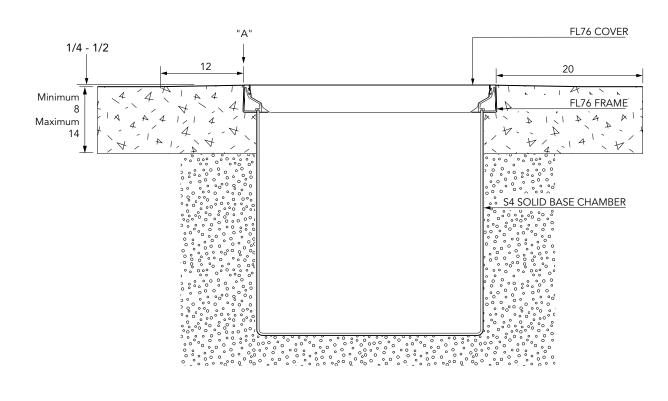
For reference purposes only. This drawing is not a specification. Order against product code only. To enable continuous improvement of our products, the designs and specifications are subject to change without notice.





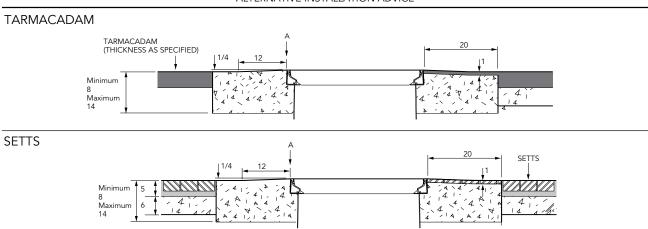
TYPICAL INSTALLATION

CONCRETE





ALTERNATIVE INSTALLATION ADVICE



30" square x 30" deep solid base chamber with a square 30" flat sealed cover.

For reference purposes only. This drawing is not a specification. Order against product code only. To enable continuous improvement of our products, the designs and specifications are subject to change without notice.

© Copyright

FIBRELITE

S4-176 Issue: 11/06/2016 Page: 4 of 4